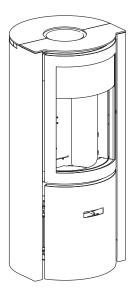
30-compact | The stove



3 doors	glass door, close door, open fire
combustion chamber	compact
control of the fire	precision control of combustion air
air-tightness	control over the distribution of combustion air, sweeping of the glass, no consumption of room air, no CO in the living room
excellent efficiency	even at half-power
low pollutant levels	low emission of CO and fine particles even at half-power
economical	low wood consumption
for traditional, energy-efficient and wood-framed homes	✓
150-mm smoke outlet	above
turning plate	integrated



TECHNICAL SPECIFICATIONS

stove
steel + cast iron
Stûv grey
manual
wood
vertical
40 cm

WEIGHT / DIMENSIONS	
WEIGHT	114kg
Ø OF SMOKE DUCT	150 mm
Ø HOT-AIR OUTLETS	-
Ø OUTSIDE AIR INLET	63 mm

AIR	
DIRECT OUTSIDE INLET	✓
CONTROL OF PRIMARY AIR	✓
CONTROL OF SECONDARY AIR	✓
POST-COMBUSTION	✓
AIR-TIGHTNESS	+++
OPERATION WITHOUT FAN	✓
OVERHEATING INDICATOR	Х

PERFORMANCE	
OUTPUT	6kW
USAGE RANGE	3-9 kW
EFFICIENCY	> 80%
CO EMISSIONS	0,09%
FINE PARTICLE EMISSIONS	18 mg/Nm³
RANGE OF WOOD CONSUMPTION	0,8 - 2,5 kg/h
MINIMUM DRAW	12 Pa
SMOKE MASS FLOW	4,9 g/s
AVERAGE SMOKE TEMPERATURE	302°C
CONSUMPTION OF ROOM AIR FOR COMBUSTION	13,8 m³/h
ENERGY EFFICIENCY INDEX (EEI)	108
ENERGY EFFICIENCY CLASS	A+

MIN. THICKNESS OF INSULATION BETWEEN STOVE AND COMBUSTIBLE MATERIALS	
BACK FACE	10 cm
SIDE FACE	10 cm
UPPER FACE	-
INSIDE FACE	0 cm

ACCESSORIES / EQUIPMENT	
ACCUMULATION	X
CUPBOARD	X
BARBECUE	0
ASHTRAY	✓
CONVECTION	✓
FAÇADE	Х
OPEN FIRE	✓
MOBILOBOX	0
GROUND PLATE	0
READY-TO-FIT	X
LOG RACK	0
ROTARY FUNCTION	✓
BASE	X
FAN	Х
RETRACTABLE GLASS	Х

LEGEND	
✓	STANDARD
X	UNAVAILABLE
0	OPTIONAL

according to:
- Art. 15A B-VG (AT) - BE Phase 3
- OPair (CH) - BImSchV1 & 2 (DE)
- ECODESIGN 2022













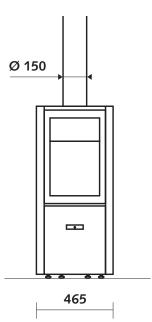


30-compact | The stove

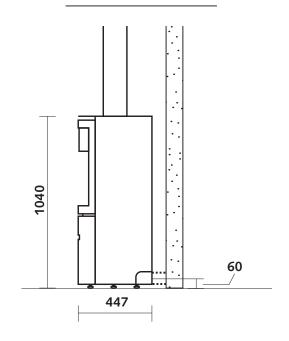


DIMENSIONS OF THE STOVE

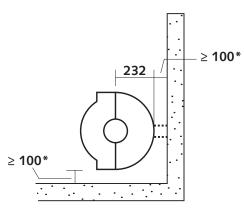
VIEW OF FRONT



VIEW OF PROFILE

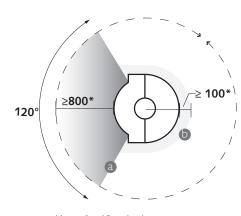


VIEW FROM ABOVE



*Safety distances from combustible materials.

SAFETY DISTANCES



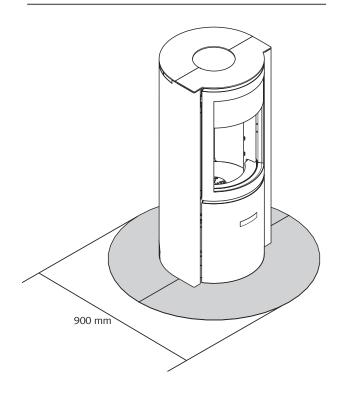
- a: Heat radiated from the glass
- b: Heat radiated from the walls

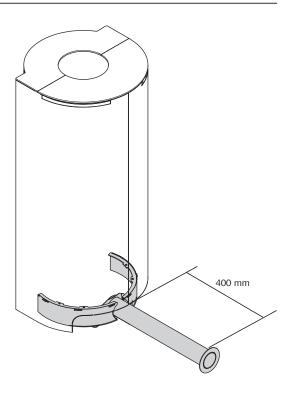
30-compact + accessories



WITH GROUND PLATE







BARBECUE

DOOR WITH AUTOMATIC CLOSING (OPTION BAUART 1)

